
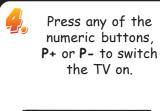
Quick Start Guide GUVCD2800 Integrated Digital TV

GRUNDIG









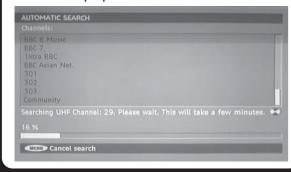





Please ensure aerial is plugged in. Do you want to start first time installation?

Yes No

The search progression will be displayed as shown below.









To switch between analogue and digital TV channels press the TV/DTV button.



Refer to the manual for detailed operating information.



GRUNDIG

This diagram shows a typical configuration with a recording device such as a DVD recorder or a video cassette recorder.

Refer to the manual for how to set the EXT2 output to the digital TV channels so that they can be recorded.

